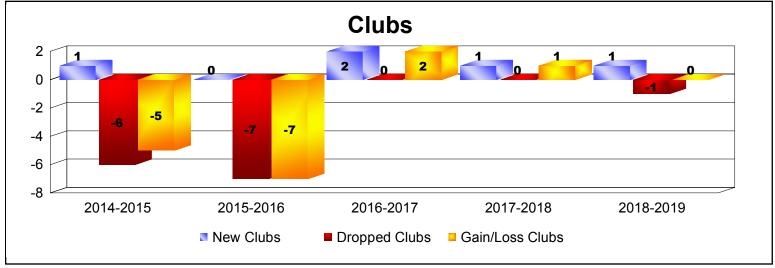
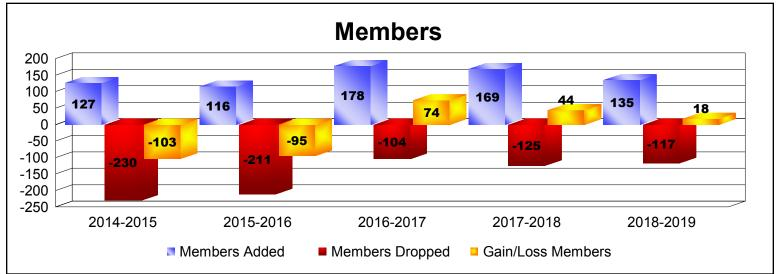
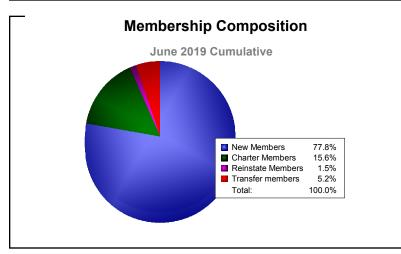
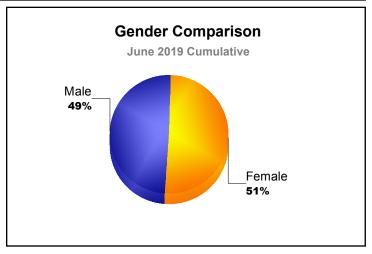
District 126 As of June 2019 Cumulative

Year	New Clubs	Dropped Clubs	Gain/ Loss Clubs	New Members	Charter Members	Reinstate Members	Transfer Members	Total Member Added	Total Members Dropped	Gain/ Loss Members
2014-2015	1	-6	-5	98	22	4	3	127	-230	-103
2015-2016	0	-7	-7	100	5	7	4	116	-211	-95
2016-2017	2	0	2	119	51	2	6	178	-104	74
2017-2018	1	0	1	139	26	1	3	169	-125	44
2018-2019	1	-1	0	105	21	2	7	135	-117	18
Average	1	-3	-2	112	25	3	5	145	-157	-12









MBR0065 Page 1 of 1 10/3/2019 3:08:28PM